# Ecosystem Services Provided by Western Ranchers

JOHN TANAKA AND KRISTIE MACZKO

UNIVERSITY OF WYOMING, SUSTAINABLE RANGELANDS ROUNDTABLE



National Grassland

BLM Land

Indian Reservation

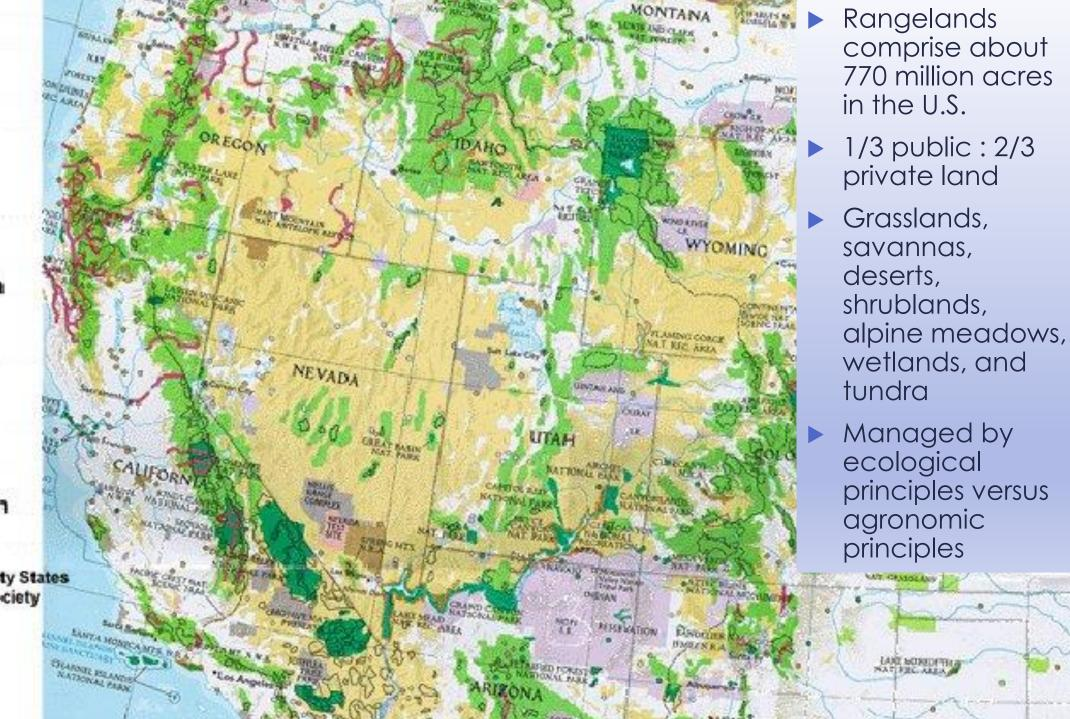
Wildlife Refuge

National Park

Military Reservation

### Map Source:

Federal Lands in the Fifty States
National Geographic Society
Cartographic Division
October 1996



## Sustainable Rangelands Roundtable

- Partnership
- Established 2001
- Develop social, economic, and ecological criteria and indicators for aspects sustainable rangeland management
- 5 Criteria and 64 Indicators
- Conceptual Framework

### THE BASIC ASSUMPTION

Bio-physical Subsystem (Ecological)

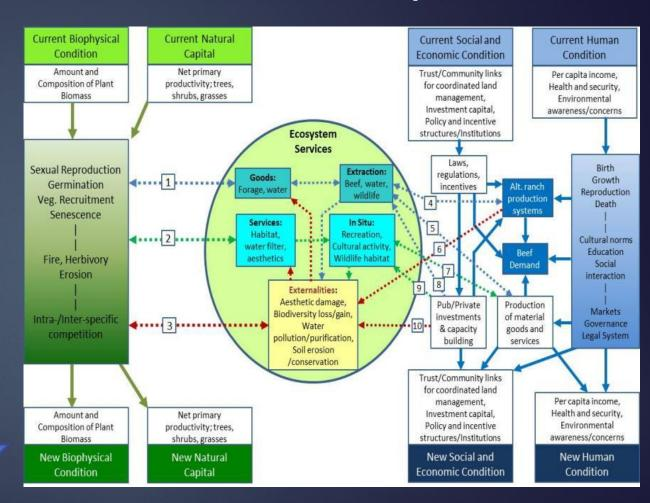
Ecosystem Services

Human Subsystem (Social and Economic)

### ISEEC Framework for Sustainability

a

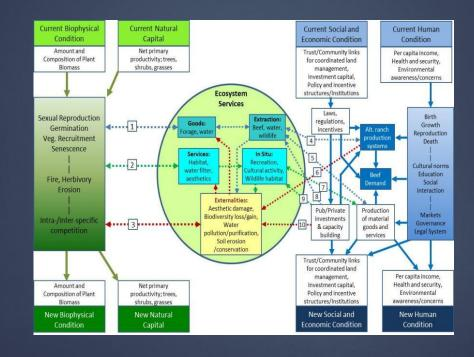
- Time
- Nexus
- Wants and needs have value



## Conditions and Capital

### **Ecological Processes**

- Succession
- Migration
- Adaptation
- Competition
- Disturbance
- Soil formation and erosion
- Nutrient, water, and carbon cycling



# Social and Economic Processes


- Population
- Cultural
- Education
- Governance
- Markets
- Legal
- Social interactions
- Families

## Produced by the Environment



### Ecosystem Goods and Services

- Ecosystem Goods: Tangible outputs provided to humans through human activities that begin with extraction
- Ecosystem Services: Tangible or intangible outputs with value to humans that arises from direct experiences or indirect opportunities rather than through extraction and processing



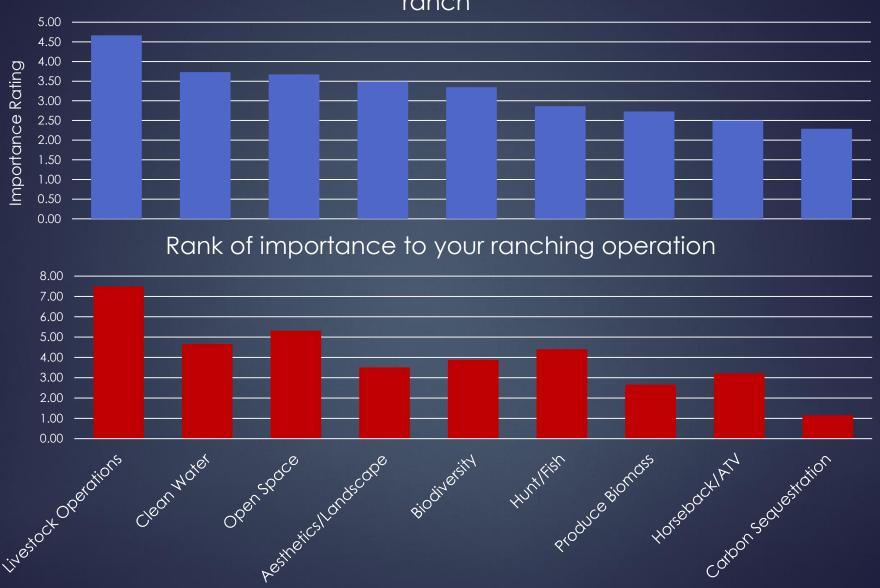
### Rangeland Ecosystem Services

- Conceptually know
- How much of what is being produced on public and private rangelands?
- Survey public land ranchers
- Aim is +/- 4% at 95% confidence in 4 regions of western U.S.
  - Great Basin
  - Colorado Plateau
  - Southwest
  - Central Rockies

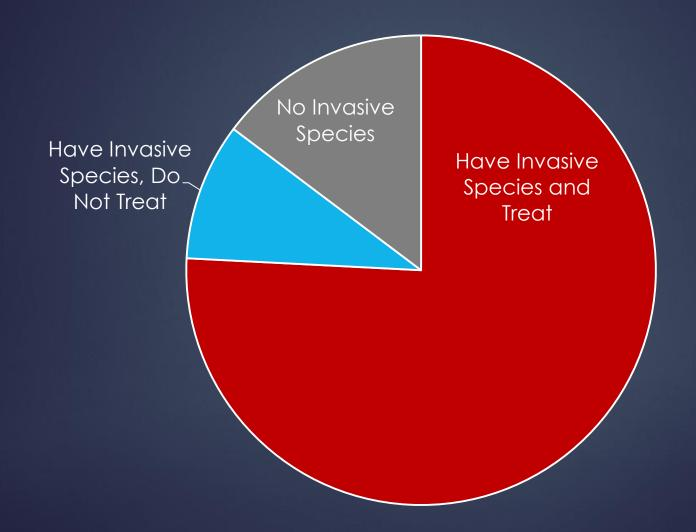
### Survey Approach

- Added on to the national survey by Lind
- Drew additional ranches in each region
- Mail survey done last spring-summer
- Still analyzing results
- Preliminary results, still lots to do

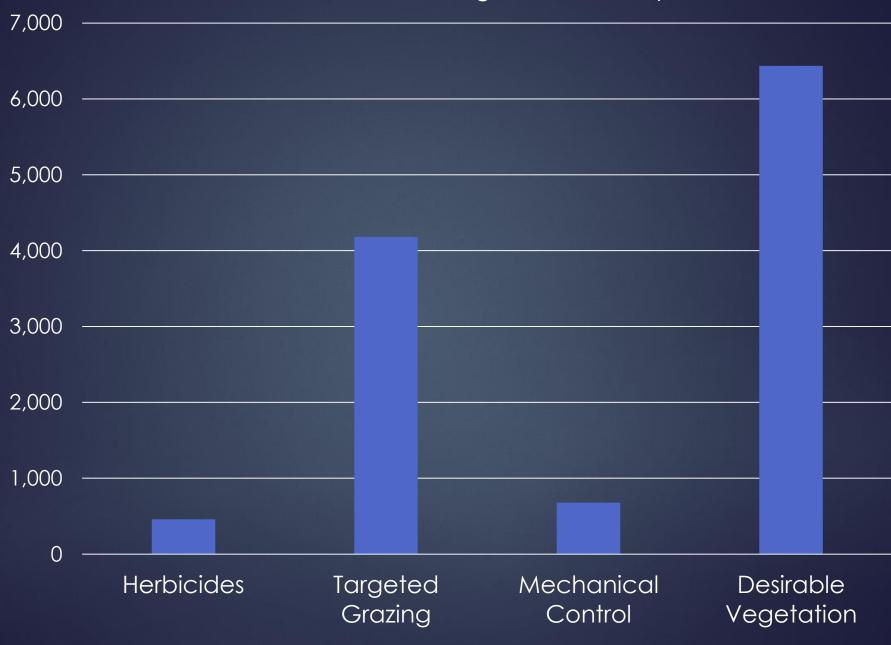
# Value of the following activities/use of resources on your ranch



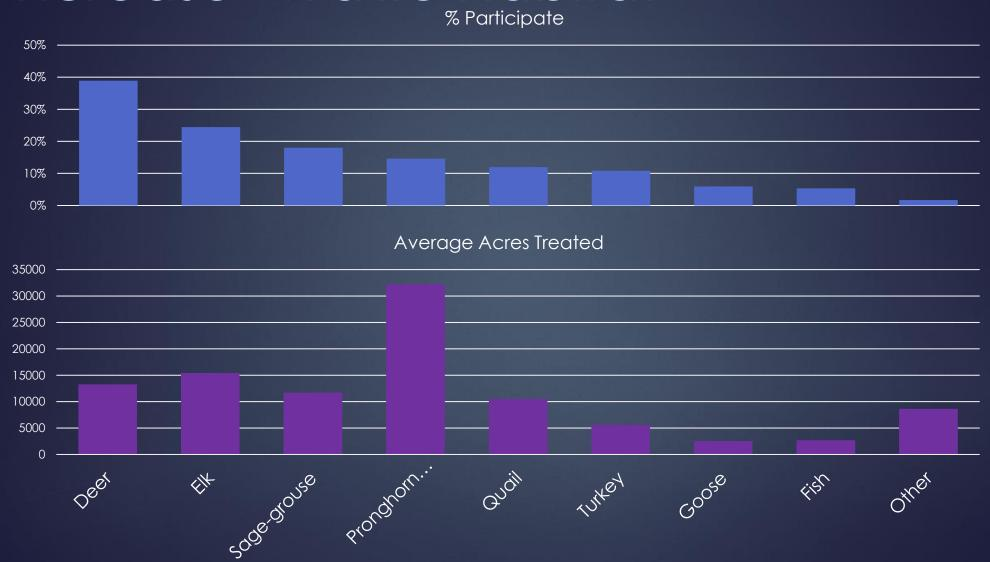
# Invasive Species

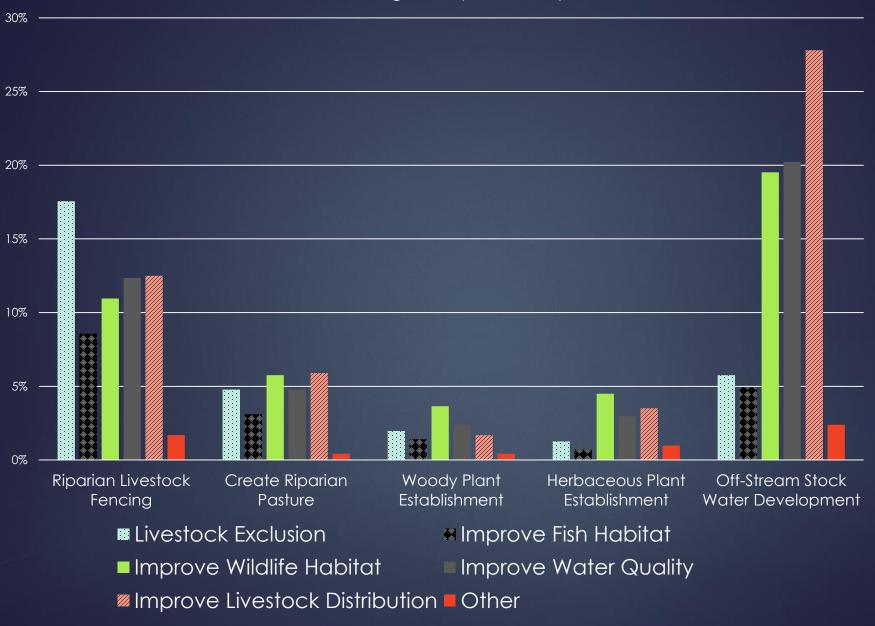


### If Treat for Invasives, Average of How Many Acres



### Increase Wildlife Habitat

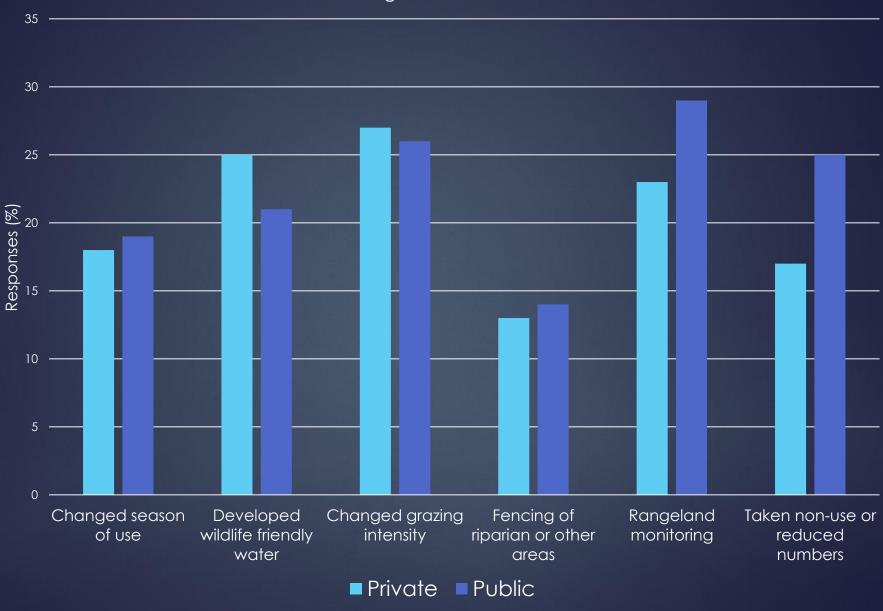




### % Ranchers doing each practice by reason

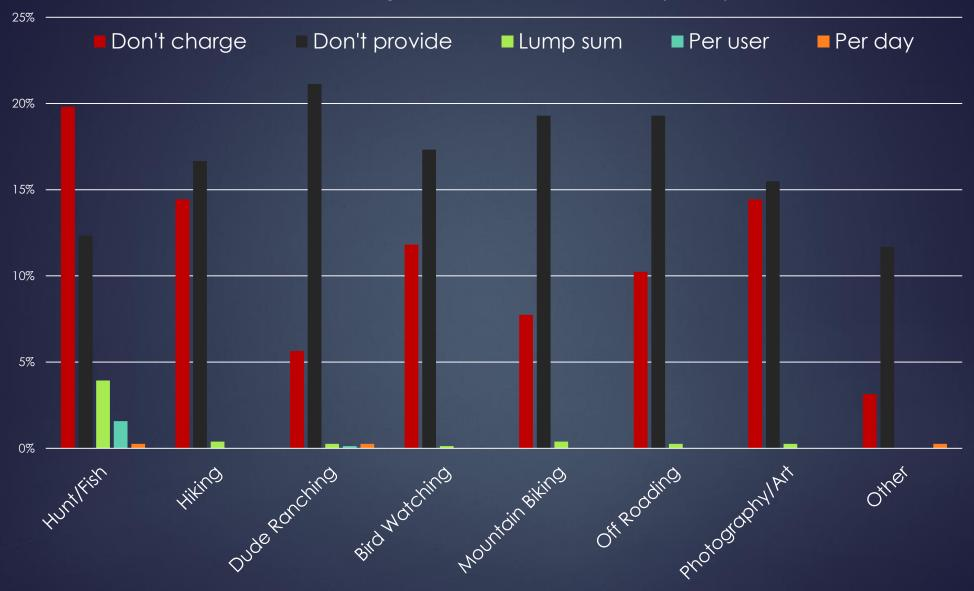


Off-Stream Water for Livestock Distribution, Water Quality, and Wildlife Habitat



# Management Practice Changes

	Private	Public
Wildlife Habitat Improvement (Ac)	2,122	20,596
Riparian Area Habitat (Mi)	101	10
Fish Production Stream (Mi)	11	11



### Recreation on Ranches

	Recreation Visitor Day	Charge/day
Mountain Biking	5,086	1.33
Snowmobiling	77	75.00
Horseback Riding	250	37.72
Livestock Herding	54	44.00
Ranch Work Experience	63	49.72
Hiking	276	0.00
Bird Watching	136	0.00
Non-Recreating Guests	52	21.92
Unguided Hunt	176	200.72
Guided Hunt	71	1040.96
Unguiding Fishing	481	22.63
Guided Fishing	190	70.00

### Conclusions

- Ranchers in the region are providing a variety of ecosystem services
- Both public and private lands
- Making management changes to enhance
- Don't always charge